



How to add allergy information into My Health Record: A guide for consumers



Why add allergy information

My Health Record is a way to share information about your serious allergies with doctors and other healthcare providers in an emergency or if you, or your child, go to hospital.

It may be useful in other situations, including travelling within Australia or visiting a different clinic or specialist.

Your information in My Health Record is available wherever you go.

In an emergency, your treating healthcare providers will be able to access a summary of your allergies. This includes allergy information you have added, as well as allergy information that

your healthcare providers have added.

It is strongly recommended that you add information about serious and life-threatening allergies including:

- drug (medication) allergies
- food allergy
- food protein induced enterocolitis syndrome (FPIES)
- allergies to substances that you might be exposed to in hospital (e.g. latex)
- other serious allergies (e.g. bee, wasp or tick anaphylaxis).


In an emergency, this information is essential for doctors to know.

What should be entered

The National Allergy Strategy recommends that you add medically confirmed information about any serious and life-threatening allergies.

It is a good idea to talk to your doctor or clinical immunology/ allergy specialist about what information to add.

You should have an Australasian Society of Clinical Immunology and Allergy (ASCIA) <u>Action Plan</u> for those allergies.



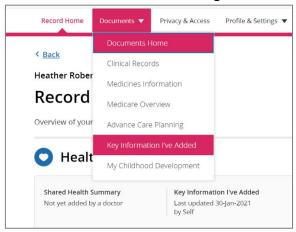
When you add an allergy into My Health Record, you will need to add the:

- name of the substance you are allergic to (e.g. name of the drug, food or insect)
- type of reaction or symptom you experienced (e.g. hives, itching, vomiting, anaphylaxis).

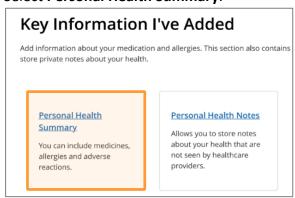
You should include any allergy information that is important for your healthcare providers to know about, especially food and drug allergies or other serious allergies (e.g. latex allergy).

How to add allergy information

- 1. Complete the steps to sign in to myGov and link the My Health Record service. For more information about how to do this view our fact sheet Getting set up with My Health Record: A guide for consumers
 - (https://nationalallergystrategy.org.au/images/mhr/Getting set up with My Health Record A guide for consumers.pdf) or type 'Accessing My Health Record and MyGov' into YouTube.
- 2. Select **Documents** from the navigation bar. Then select **Key Information I've Added**.



3. Select Personal Health Summary.



4. Under the Allergies and Adverse Reactions section, select the **Add Allergy and Adverse Reaction** button.

Add Allergy and Adverse Reaction

- 5. Add the **Substance or Agent** you are allergic to. Then add the **Adverse Reaction** for each substance. The 'Substance or Agent' should be **specific and accurately** stated.
 - **Do** specify the name of actual foods that you are allergic to, **instead of** the food group. For example, add *cashew*, *walnut* or *peanut* instead of *nuts* or *tree nuts*, which is less specific (unless you really are allergic to all tree nuts).

• **Do** use the name of the drug you are specifically allergic to (if known), **instead of** the group of drugs. For example, add *amoxicillin*, *augmentin* or *benzylpenicillin* instead of *penicillin*. Add *Bactrim* or *sulfamethoxazole/trimethoprim* instead of *sulfur* drugs.

Example of **food allergy entry** in My Health Record – Food allergy to cashew



Example of **drug allergy entry** in My Health Record – Drug allergy to amoxicillin



The **Adverse Reaction** should be simply and accurately stated, so that if the reaction is severe, it can be clearly seen. Some examples of reaction types include anaphylaxis, severe rash, and severe vomiting.

Adding an adverse reaction is optional but doing so will enable a healthcare provider to see how serious the risk of exposure to the substance or agent is to your (or your child's) health.

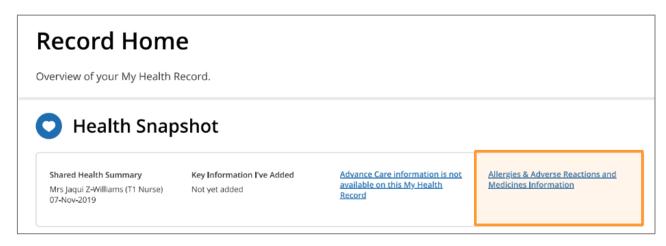
More than one reaction can be added for each allergen or substance. You can also add more than one allergy.

6. Select **Save** once you have added your allergy information.



How to view allergy information

- 1. Select **Record home** from the navigation bar.
- Under the Health Snapshot section, select Allergies & Adverse Reactions and Medicines Information.



3. Under the **Allergies & Adverse Reactions** select **Expand** to view all listed allergies. **Note:** You can quickly and easily view your allergy information in My Health Record using approved third-party mobile and software apps.

How to update allergy information

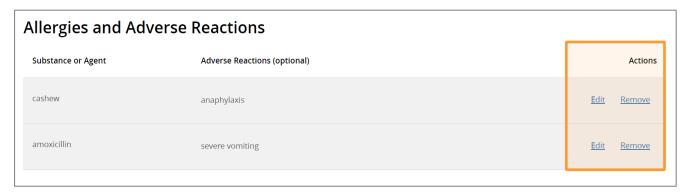
You should keep your allergy information up to date in My Health Record throughout your (or your child's) life, since the allergy information may change.

- You may have been told you are allergic to amoxicillin, but:
 - you have been tested and passed a challenge for amoxicillin; or
 - you have been given amoxycillin and did not react, and a doctor has now confirmed that you are no longer allergic to amoxycillin.

It is important to **update your allergy information** if you are no longer allergic to something or if you develop a new allergy.

Your child may have been allergic to a food (e.g. egg)
as a young child but has since grown out of the allergy and passed a food challenge.

To remove or make changes to an allergy you have entered, click under 'Actions'



If it has been confirmed that you (or your child) are no longer allergic to something, the National Allergy Strategy recommends that you write 'Confirmed NOT ALLERGIC' rather than remove the allergy. Read through the amoxicillin allergy example below:

- In the Substance or Agent field, add 'amoxicillin'.
- In the Adverse Reactions field, add 'confirmed NOT ALLERGIC. Passed challenge (add date) and (add name of specialist).
- 3. Click **Save** once you have finished updating the information.

Using this wording will help healthcare providers understand your reactions clearly.



This information will appear in your **Allergies and Adverse Reactions** and **Medicines Information** section and will be available for your healthcare providers to see when they access your My Health Record.

Allergies and Adverse Reactions			
Substance or Agent	Adverse Reactions (optional)		Actions
cashew	anaphylaxis	<u>Edit</u>	<u>Remove</u>
amoxicillin - Confirmed NOT ALLERGIC	Passed challenge test 8 June 2020. Dr William Smith	<u>Edit</u>	Remove
	, asset a second general part and a second g		

Talk to your doctor about uploading a shared health summary

A shared health summary represents a person's health status at a point in time.

If your (or your child's) allergies change, you can ask your doctor to update their practice records and upload a new shared health summary with the correct allergy information to your (or your child's) My Health Record. Your doctor can remove a previously uploaded shared health summary that contains out of date allergy information.

Further information and support

Contact the My Health Record helpline on **1800 723 471** (select option 1), available 24 hours, 7 days a week. Free call (call charges apply from mobile phones).

Visit www.myhealthrecord.gov.au for more information about My Health Record.

This section is for your doctor or specialist to complete. It can be helpful for your doctor to write down the name of the substance(s) you are allergic to and the reaction type, so you know exactly what to enter into your (or your child's) My Health Record. An example has been shown.

SUBSTANCE	REACTION TYPE
CEFALEXIN	immediate urticaria, angioedema (hives, swelling) 2021



